
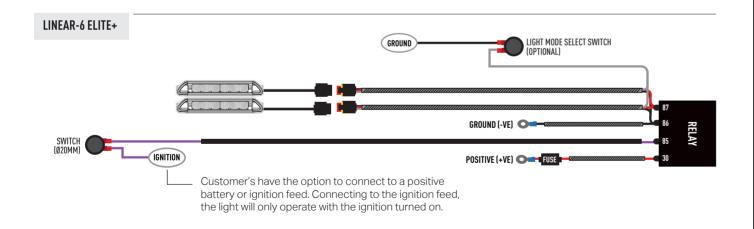
ELECTRICAL CONNECTION

Please disconnect the vehicle battery before installing or servicing your LED light installation. If in doubt, it is recommended to use the services of a professional installer. It is recommended to use the available corresponding Triple-R wiring kit for your product. If utilizing existing (non Triple-R) wiring, make sure to use the appropriate wire gauge and fusing in line with your lights.







A LAZER LAMPS COMPANY

TOYOTA 4RUNNER (2020-2024) GRILLE KIT

FITTING INSTRUCTIONS





TRIPL=-R

WWW.TRIPLE-R-LIGHTS.COM

We appreciate your purchase of a Triple-R Lights' product, and value your feedback. If you would like to leave feedback on your Triple-R experience, please head to the relevant product page on our website www.triple-r-lights.com.

sales@triple-r-lights.com

Triple-R Lights LLC, 600 North Bullard Avenue, Suite 6, Goodyear, AZ 85338 UNITED STATES







WHAT'S INCLUDED

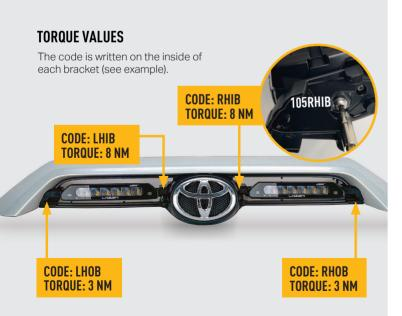
- 4x Grille Mounting BracketsAnti-Theft Fasteners & Key
- Fitting Instructions

Additionally - Kit Includes:


- 2x Linear-6 LED Lightbar
- 1x Two-Lamp Wiring Kit

TOOLS REQUIRED





INSTALLATION PROCESS - Install should be completed with the grille left on the vehicle.









for more information.