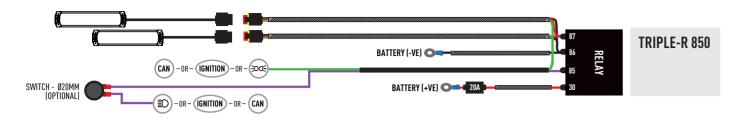
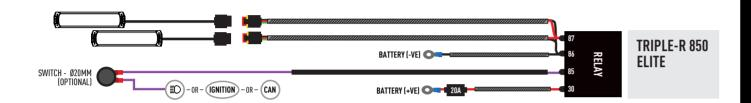
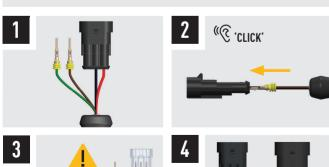
ELECTRICAL CONNECTION











The Ford Ranger Limited, 2023+ models (with level 2 headlights) has pre-fitted wires available for splicing directly to the high beam and position light, located within the footwell of the left hand side of the vehicle. Please test the blunt cut wires in LHS footwell for the connections (Position light wire will have an constant 12V when the vehicle is running whereas the high beam wire will only have voltage when high beam is activated).







UNECE REGULATIONS

Please scan the QR code to view all UNECE Certificates and information.





FORD RANGER LIMITED (2023+) **GRILLE KIT**

FITTING INSTRUCTIONS







We appreciate your purchase of a Lazer Lamps product, and value your feedback. If you would like to leave feedback on your Lazer experience, please head to the relevant product page on our website www.lazerlamps.com.

> T +44 (0) 1992 677374 E sales@lazerlamps.com

Lazer Lamps Ltd, Calder House, Central Road Harlow, Essex, CM20 2ST, UK









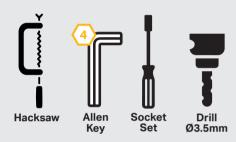
WHAT'S INCLUDED

- 4x Grille Mounting Brackets4x Cutter Guides
- Anti-Theft Fasteners & Key
- Fitting Instructions

- Additionally Kit Includes:

 2x Triple-R 850 LED Lights
- 1x Two-Lamp Wiring Kit


TOOLS REQUIRED






The code is written on the inside of each bracket (see example).





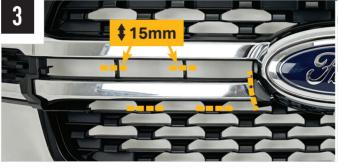
INSTALLATION PROCESS - Install should be completed with the grille left on the vehicle.



















Please use a thread seal compound (i.e. Loctite 222) to protect the lamp fastener from binding over time.

Please see our T&C's for more information.







