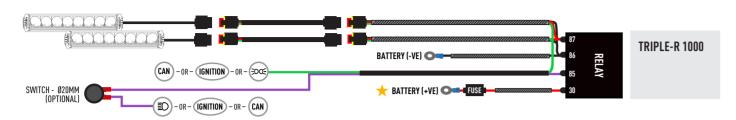
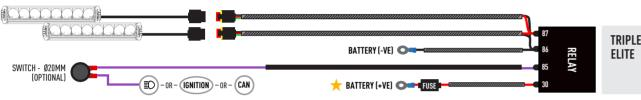
#### **ELECTRICAL CONNECTION**

Wiring information for Triple-R 1000 Beacon and Triple-R 1000 Elite i-LBA lamps are included in the lamp box.

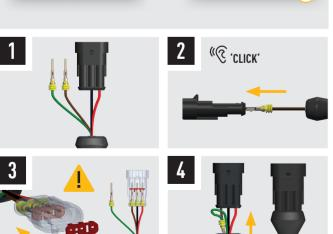
🜟 — The red wire (Pin 30) connecting to the battery will need to be extended (cable and butt connector included).





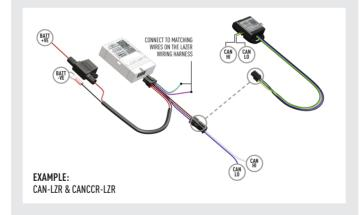
TRIPLE-R 1000

# LAMP CONNECTOR INFORMATION TRIPLE-R POSITION LIGHT FUNCTION (OPTIONAL) **BROWN WIRE GREEN WIRE**



### **CANBUS INTEGRATION (SOLD SEPERATELY)**

For vehicles where it is not possible to locate a 12V high beam signal, it will be necessary to take the high beam signal from the vehicle's CAN system. For connection options please visit the Lazer Lamps website, or contact your nearest dealer.





#### **UNECE REGULATIONS**

Please scan the QR code to view all UNECE Certificates and information.





## **CHEVROLET SILVERADO** 1500 LT (2022-2024) **GRILLE KIT**

FITTING INSTRUCTIONS







We appreciate your purchase of a Lazer Lamps product, and value your feedback. If you would like to leave feedback on your Lazer experience, please head to the relevant product page on our website www.lazerlamps.com.

> T +44 (0) 1992 677374 E sales@lazerlamps.com

Lazer Lamps Ltd, Calder House, Central Road Harlow, Essex, CM20 2ST, UK







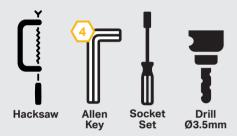


### WHAT'S INCLUDED

- 4x Grille Mounting Brackets
- 4x Cutter Guides
- Anti-Theft Fasteners & Key
- Fitting Instructions

- Additionally Kit Includes:
  2x Triple-R 1000 LED Lights
- 1x Two-Lamp Wiring Kit

### **TOOLS REQUIRED**



#### SIDE MOUNTING INFORMATION

Please use a thread seal compound (i.e. Loctite 222) to protect the lamp fastener from binding over time. See our T&Cs for more information.



**INSTALLATION PROCESS** - Install should be completed with the grille left on the vehicle.

