AIR 130 ELITE



The AIR-130 Elite, represents the pinnacle of lighting performance considering the lamp's size and power rating. Emitting 12,500 raw lumen, and with 1 lux delivered to 592m, with the option to reduce the light output to be within the UNECE 149 Regulations. The light distribution has been carefully engineered with the vertical and horizontal spread optimised for road use including from higher vehicle mounting positions.

The AIR-130 Elite includes black PCBs to give the lamp a stealth appearance in contrast to other products within the AIR range. Exceptional robustness and reliability assured backed up by our comprehensive 5-year warranty.



BEAM DISTRIBUTION (HORIZONTAL: 34º / VERTICAL: 13º)



BEAM PATTERN (BOOST MODE)



WWW.LAZERLAMPS.COM



KEY FEATURES

- Patent-pending injection moulded monocoque lens with texture effect to the underside.
- White or amber position light guides.
- Adoption of the latest high-efficiency premium-bin LEDs.
- Ultra-reflective vacuum-metallised optics deliver optimised beam pattern for everyday on-road use, including at higher mounting positions above the road.
- ECE approved for on-road high beam (Low Output mode) and position/side light function (white only).
- Includes versatile 'Centre Mount' mounting system facilitates low lamp positioning relative to the mounting point (Side mounting also available - sold seperately).
- CAE optimised heatsink offers improved thermal dynamics.
- Anodised pre-treatment and Automotive grade powder top-coat for ultimate corrosion and chemical protection.
- Electronic thermal management.
- 'Unbreakable' and hardcoated polycarbonate lens with lifetime guarantee.
- IP68 watertight.
- 5-year warranty.
- Vehicle wiring kits available.
- Designed & manufactured in Britain.

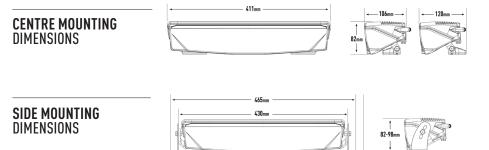
SPECIFICATIONS | BOOST MODE WEIGHT 1.65 KG **VOLTAGE RANGE** 10V-32V **RAW LUMENS** 12.500 **TOTAL DRIVER 'FOV' FLUX** 7,875 **COLOUR TEMPERATURE** 5000K **POWER CONSUMPTION** 130 WATTS PEAK CURRENT DRAW 11.6 AMPS **CURRENT DRAW (14.4V)** 10.2 AMPS **3-PIN SUPERSEAL** CONNECTOR (+25CM CABLE)

CERTIFICATION

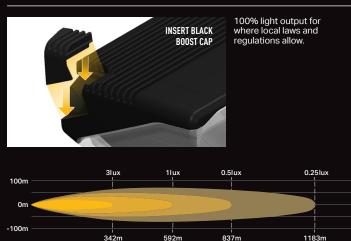
HIGH BEAM (LOW OUTPUT ONLY)	ECE REG 149 (REF 17.5)
POSITION LIGHT (WHITE ONLY)	ECE REG 148
EMC CERTIFICATION	ECE REG 10
IP RATING	IP68



SCAN THE QR CODE To download The ECE Certificates.




BOOST MODE



LOW OUTPUT MODE





Reduced output to avoid glare from large reflective objects (e.g. road signs), and/or for operation compliant with UNECE Regulation 149.

